COUNTY ECONOMIC TRACKER 2014 Progress through Adversity

Nicholas Lyell and Emilia Istrate

NACo TRENDS ANALYSIS PAPER SERIES • ISSUE 3 • JANUARY 2015 • www.naco.org

KEY FINDINGS

County economic trends are an essential measure of the well-being of county residents. The conditions of a county economy can constrain and challenge county governments, residents and businesses, while also providing opportunities. This analysis of county economic conditions identifies patterns of growth and recovery in 2014 across the 3,069 county economies by examining annual changes in jobs, unemployment rates, economic output (GDP) and median home prices. In addition, it explores 2013 wage dynamics, by adjusting average annual wage in county economies for the local cost-of-living and inflation. The overall analysis reveals that:

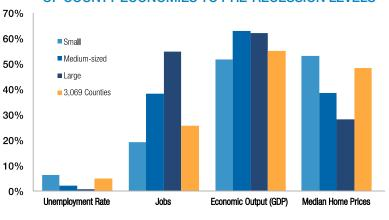


HAVE NOT RECOVERED ON UNEMPLOYMENT RATES S BY 2014

2014 was a year of recovery, but unemployment has yet to return to pre-recession lows in most county economies. Economic output (GDP) surpassed the peak recorded before the latest downturn in an additional 88 county economies relative to 2013. Housing prices recovered in just under half of county economies. Employment levels recovered in an additional 130 county economies in 2014. At the same time, nearly three quarters of county economies are still below their pre-recession employment levels and unemployment is not back to pre-recession rates in 95 percent of the 3,069 county economies. Nearly 80 percent of county economies in the Northeast and Midwest still have a jobs gap.

National Association of Gou

UNEMPLOYMENT HAS NOT RECOVERED IN 95 PERCENT OF COUNTY ECONOMIES TO PRE-RECESSION LEVELS



Percent of county economies recovered by indicator and population size

Notes: This report examines only the economies of counties with county governments. Large county economies are in counties with more than 500,000 residents. Medium-sized county economies are in counties that have between 50,000 and 500,000 residents. Small county economies are in counties with less than 50,000 residents.

Source: NACo Analysis of Moody's Analytics 2014 Data

TO ACCESS THE COMPANION INTERACTIVE MAPS, INDIVIDUALIZED COUNTY PDF PROFILES AND OTHERS, GO TO WWW.NACO.ORG/COUNTYECONOMIES



COUNTY ECONOMICTRACKER 2014

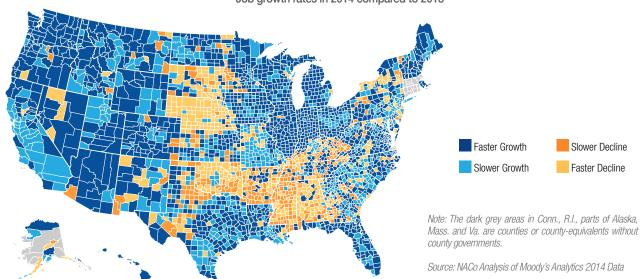
Progress through Adversity

Job growth accelerated in 2014, while economic output expansion and county housing markets stabilized across the country. Almost half of county economies saw growth across all four indicators included in the 2014 analysis, an 11 percent increase over the previous year. Western county economies have seen the most improvement, with more than a half recording growth across the board. Sixty-three (63) percent of county economies witnessed faster job growth than in 2013, with 130 additional county economies closing their



iobs gap in 2014. This trend was most pronounced in medium-sized county economies - in counties with populations between 50.000 and 500,000 in 2013 - with 65 percent of them recording faster jobs gains than in 2013. This job growth helped unemployment decline in almost all county economies during the last year. Economic output (GDP) expanded in more than half of county economies, though at lower rates in most of them. In 81 percent of county economies, the

housing prices continued to rise in 2014, but at a much slower rate than in the previous year.



JOB GROWTH IMPROVED IN ALMOST TWO-THIRDS OF COUNTY ECONOMIES Job growth rates in 2014 compared to 2013

Economic recovery is starting to spread, although only 65 county economies have fully recovered to pre-recession levels. Seventy-two (72) percent of county economies recovered in at least one of the four indicators included in the 2014 analysis. For the first time, one large county economy (Kent County, Mich.) out of the 124 large county economies - in counties with more than 500,000 people - reached its pre-recession

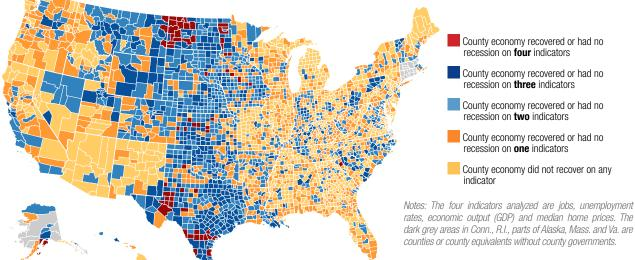


unemployment rate. However, none of the large county economies recovered on all four indicators examined in the 2014 analysis. Sixtyfive (65) county economies recovered on all four indicators by 2014. The majority of the fully recovered county economies are small, in counties with less than 50,000 people. Most of them have booming energy and agriculture sectors (in states such as Alaska, Kansas, Montana, North Dakota or Texas).



65 COUNTY ECONOMIES RECOVERED ON ALL FOUR INDICATORS BY 2014

Number of indicators county economies have recovered in by 2014



Source: NACo Analysis of Moody's Analytics 2014 Data

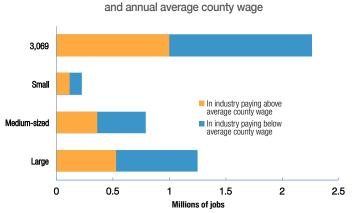


ARE IN INDUSTRIES PAYING ABOVE THE AVERAGE COUNTY WAGE

4

2014 recorded higher net job creation than the previous year, with 40 percent of the new jobs in industries earning more than the average county wage. In 2014, the 3,069 county economies generated 2.0 million net new jobs, one and a half times as many as in 2013. The bulk of these new jobs were located in county economies in the Southern and Western part of the country. Small county economies created almost 150,000 of the net jobs in 2014, a turnaround from near-stagnant net jobs creation in 2013. Large county economies continued to generate a disproportionate share of the new jobs in 2014, 57 percent relative to their 49 percent share of total county employment. Only 38 percent of the net jobs created in the 124 large county economies were in industries paying above the 2013 average wage in their residing county. In the small county economies - with less than 50,000 people -45 percent of the jobs created were in industries paying above the county average, most often in industries such as oil, gas and mining, manufacturing and construction.

40 PERCENT OF NEW JOBS ARE IN INDUSTRIES EARNING ABOVE AVERAGE COUNTY WAGE Total jobs created in 2014, by county population size



Notes: This report examines only the economies of counties with county governments. Large county economies are in counties with more than 500,000 residents. Medium-sized county economies are in counties that have between 50,000 and 500,000 residents. Small county economies are in counties with less than 50,000 residents. This analysis considers job wages based on the industry wage in the county where the job resides relative to the average county wage. For this analysis, industry-level employment data is not entirely consistent with the employment totals reported in other parts of the analysis.

Source: NACo Analysis of Moody's Analytics 2014 Data; U.S. Bureau of Labor Statistics

COUNTY ECONOMIC TRACKER 2014

Progress through Adversity

HAD DECLINING ADJUSTED

WAGES IN 2013

Nicholas Lyell and Emilia Istrate

NACo TRENDS ANALYSIS PAPER SERIES • ISSUE 3 • JANUARY 2015 • www.naco.org

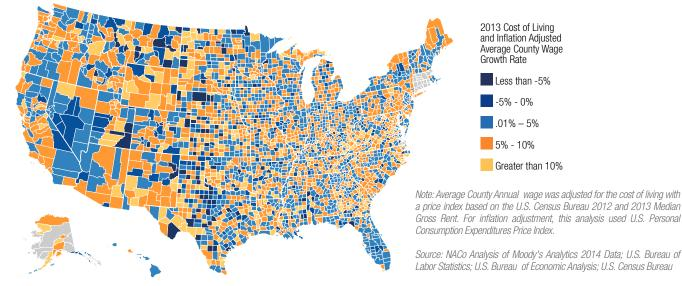
5

Average annual wage in half of county economies declined between 2012 and 2013. In nearly a third of county economies the low cost of living increases the purchasing power of the average county wage in the county by more than 10 percent. The bulk of county economies with these savings due to the low cost of living are small

50% OF COUNTY ECONOMIES county economies in the Midwest and South. Gains in average county wage between 2012 and 2013 varied across county economies. Between 2012 and 2013, in states such as Pennsylvania, New Mexico and Maryland, only a third of county economies saw growth in their cost-of-living and inflation adjusted wages. Average county wage grew in 37 percent of large county economies — in counties with more than 500,000 people — especially in the Northeast. Small

county economies, in counties with less than 50,000 people, fared better than the rest, with average county wage growing in 53 percent of them between 2012 and 2013.

ADJUSTED WAGES DECLINED IN HALF OF COUNTY ECONOMIES IN 2013



Cost-of-living and inflation adjusted average county wage growth rate, 2012-2013

The **County Economic Tracker** is a reminder that county economies are where Americans feel the national economy. Economic data reveals that all county economies faced challenges through the latest downturn, but growth accelerated across county economies in 2014. Most county economies still have not recovered in terms of unemployment, many already had 2013 declines in county wages and others are still below their pre-recession peaks when it comes to jobs, economic output (GDP)

FOR MORE INFORMATION, CONTACT

Dr. Emilia Istrate NACo Research Director research@naco.org

Nicholas Lyell Senior Research Associate research@naco.org or housing markets. The analysis also shows that economic growth is spreading, with jobs and unemployment rates improving across nearly all county economies. This progress through adversity indicates the success of county economic development efforts, but also the continued need for a strong local-state-federal partnership in securing a strong economy.



fb.com/NACoDC twitter.com/NACoTweets youtube.com/NACoVideo linkedin.com/in/NACoDC

